Ma

KEY STAGE

TIER **6–8**

7000

Mathematics test

Paper 1

Calculator not allowed

First name	
Last name	
School	

Remember

- The test is 1 hour long.
- You must not use a calculator for any question in this test.
- You will need: pen, pencil, rubber, ruler and a pair of compasses.
- Some formulae you might need are on page 2.
- This test starts with easier questions.
- Try to answer all the questions.
- Write all your answers and working on the test paper do not use any rough paper. Marks may be awarded for working.
- Check your work carefully.
- Ask your teacher if you are not sure what to do.

For marker's use only

TOTAL MARKS

Instructions

Answers



This means write down your answer or show your working and write down your answer.

Calculators



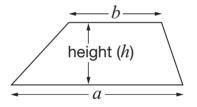
You **must not** use a calculator to answer any question in this test.

Formulae

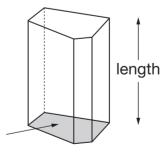
You might need to use these formulae

Trapezium

Area =
$$\frac{1}{2}(a+b)h$$



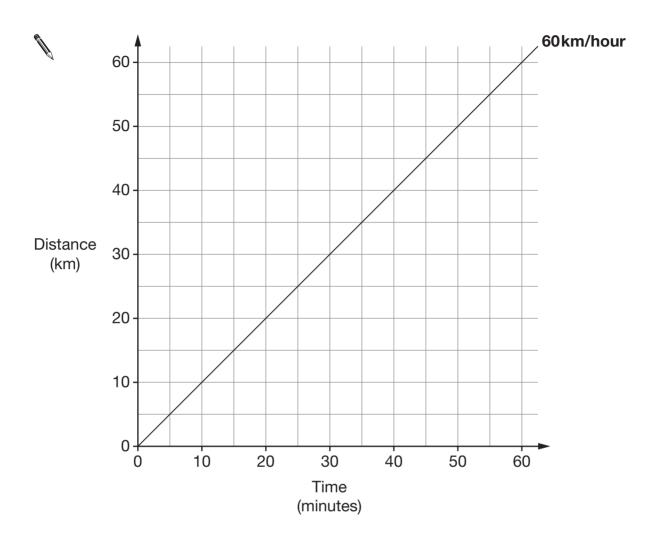
Prism



area of cross-section

Volume = area of cross-section × length

1. The line on the graph below represents a speed of 60km/hour.



(a) Draw a line on the graph to represent a speed of **30 km/hour**.

Label the line by writing 30 km/hour.

1 mark

(b) Now draw a line on the graph to represent a speed of 120km/hour.

Label the line by writing 120km/hour.

2. (a) In this design, the ratio of grey to black is 3:1

What percentage of the design is black?



%

1 mark

(b) In this design, 60% is grey and the rest is black.

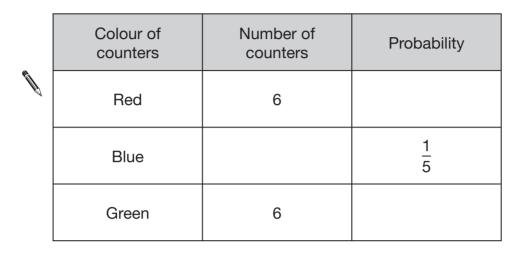
What is the ratio of grey to black?

Write your ratio in its simplest form.



_____: ____

- 3. In a bag there are only red, blue and green counters.
 - (a) I am going to take a counter out of the bag at random. Complete the table below.



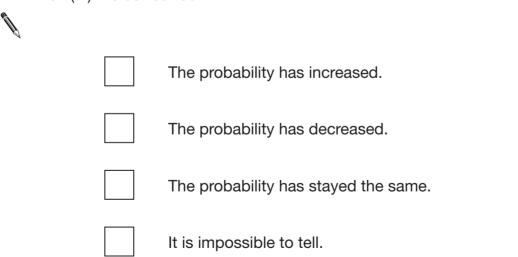
2 marks

(b) Before I take a counter out of the bag, I put one extra blue counter into the bag.

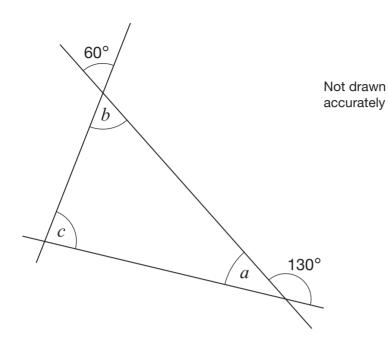
What effect does this have on the probability that I will take a red counter?

5

Tick (\checkmark) the correct box.



4. The diagram shows three straight lines.



Work out the sizes of angles a, b and c

Give reasons for your answers.

a =	° because	

 $b = ^{\circ}$ because

1 mark

c = ____ $^{\circ}$ because _____

1 mark

Some of the fractions below are smaller than $\frac{1}{9}$ 5. Tick (✓) them.



To the nearest per cent, what is $\frac{1}{9}$ as a percentage? Tick (\checkmark) the correct percentage.



0.9%

9%

10%

11%

19%

1 mark

Complete the sentence below by writing a fraction.



 $\frac{1}{9}$ is half of

6. Solve this equation.

$$2(2n + 5) = 12$$

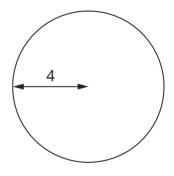
n = _____

2 marks

7. Kevin is working out the area of a circle with radius 4

He writes:

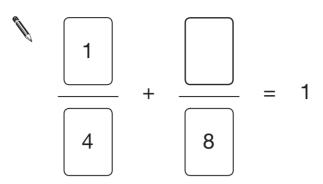
Area =
$$\pi \times 8$$



Explain why Kevin's working is wrong.



8. Write the missing numbers in these fraction sums.

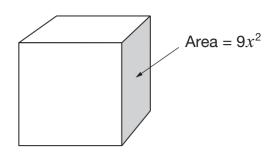


1 mark

$$\frac{\boxed{1}}{\boxed{3}} + \frac{\boxed{8}}{\boxed{\boxed{}}} = 1$$

_			
9.		at the	CLIPA
J.	LUUR	at the	CUDE.

The area of a **face** of the cube is $9x^2$



(a) Write an expression for the total surface area of the cube.

Write your answer as simply as possible.



1 mark

(b) Write an expression for the **volume** of the cube.

Write your answer as simply as possible.



10. Chris read the first 55 numbers from a book of random numbers.

As he read each number he recorded it in the diagram below.

0	5			8	3	4	1		
1	6	3	1	0	3				
2	8	2							
3	1	1	6	9	3				
4	6	9	9	4	7	0			
5	5	7	7	6					
6	0	2	8	4	8	0	3	5	
7	6	8	0	1	5	4			
8	6	6	9	2		5	7		
9	6	7	8	0	0				

Key 1 3 represents 13

(a) What was the **largest** number he recorded?



1 mar

(b) Explain how Chris could change the diagram to make it easier for him to find the **median** of his data set.



11. Here is the rule to find the **geometric mean** of two numbers.

Multiply the two numbers together, then find the **square root** of the result.

Example:

geometric mean of 4 and 9 = $\sqrt{4 \times 9}$

$$= \sqrt{36}$$

= 6

(a) For the two numbers 10 and x, the geometric mean is 30
What is the value of x?



1 mark

(b) Reena says:

'For the two numbers **-2** and **8**, it is **impossible** to find the geometric mean.'

12

Is Reena correct?







Explain your answer.

12. (a) **Draw lines** to match each nth term rule to its number sequence.

nth term

Number sequence

4*n*

4, 7, 12, 19, ...

 $(n + 1)^2$

4, 8, 12, 16, ...

 $n^2 + 3$

4, 9, 16, 25, ...

n(n + 3)

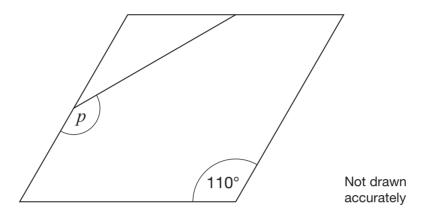
4, 10, 18, 28, ...

2 marks

(b) Write the **first four** terms of the number sequence using the nth term rule below.

13. The diagram shows a **rhombus**.

The **midpoints** of two of its sides are joined with a straight line.



What is the size of angle p?

14. A bag contains counters that are **red**, **black**, or **green**.

 $\frac{1}{3}$ of the counters are **red**

 $\frac{1}{6}$ of the counters are **black**

There are **15 green** counters in the bag.

How many **black** counters are in the bag?

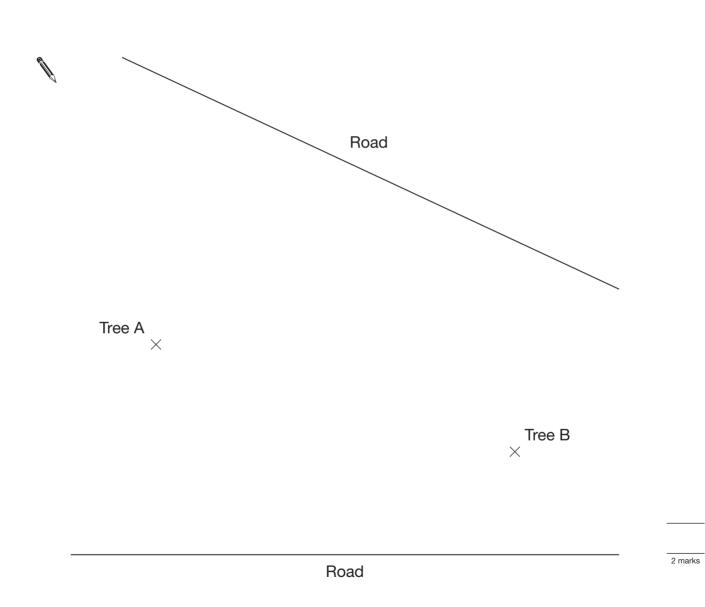


15. Here is a plan of some land.

There will be a fence that is always the **same distance** from tree A as from tree B, going all the way from one road to the other road.

Use compasses and a straight edge to show accurately on the plan where the fence will go.

You must leave in your construction lines.



16. Work out the values of m and n

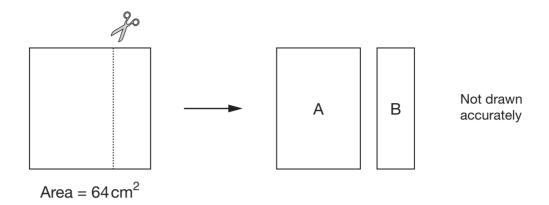
$$5^8 \times 5^4 = 5^m$$

1 mark

$$\frac{5^8}{5^4} = 5^n$$



17. A square of area 64cm² is cut to make two rectangles, A and B.



The ratio of area A to area B is 3:1

Work out the dimensions of rectangles A and B.

Rectangle A:	cm	by	cm	
Rectangle B:	cm	bv	cm	_

18. A teacher has some coins in his pocket.

He is going to take one of the coins at random.

He says:

There are **more than four** coins in my pocket.

The total value of the coins is 25p.

The probability that I will take a 1p coin is $\frac{1}{4}$

List all the coins that must be in his pocket.

19. For each equation below, when x increases by 3, what happens to y?

Complete the sentences.

y = x



When x increases by 3, y increases by _____

y = 2x



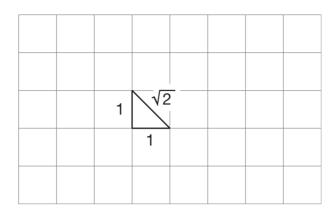
When x increases by 3, y increases by _____

y = 3x + 1




When x increases by 3, y increases by _____

20. The perimeter of the triangle drawn on the square grid is $(2 + \sqrt{2})$ cm.




(a) On the square grid below, draw a **triangle** with a perimeter of $3(2 + \sqrt{2})$ cm.



1 mark

(b) On the square grid below, draw a **shape** with a perimeter of $(2 + 3\sqrt{2})$ cm.



21

21. Look at this information.

$$y^2 = 10$$

Use the information to write numbers in the boxes below.



1 mark

1 mark

22. (a) Is 3¹⁰⁰ even or odd?



Even



Explain your answer.



1 mark

(b) Tick (\checkmark) the number below that is the same as $3^{100} \times 3^{100}$



3²⁰⁰

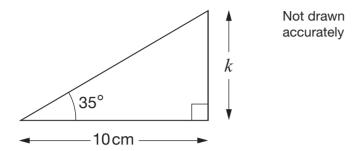
6¹⁰⁰

9²⁰⁰

3¹⁰⁰⁰⁰

9¹⁰⁰⁰⁰

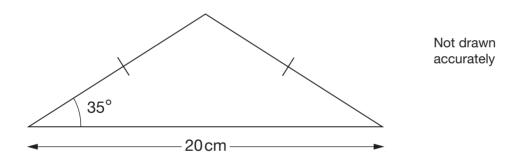
23. (a) Use $tan35^{\circ}$ as **0.7** to work out length k





1 mark

(b) Now use tan35° as 0.7 to work out the **area** of this isosceles triangle.

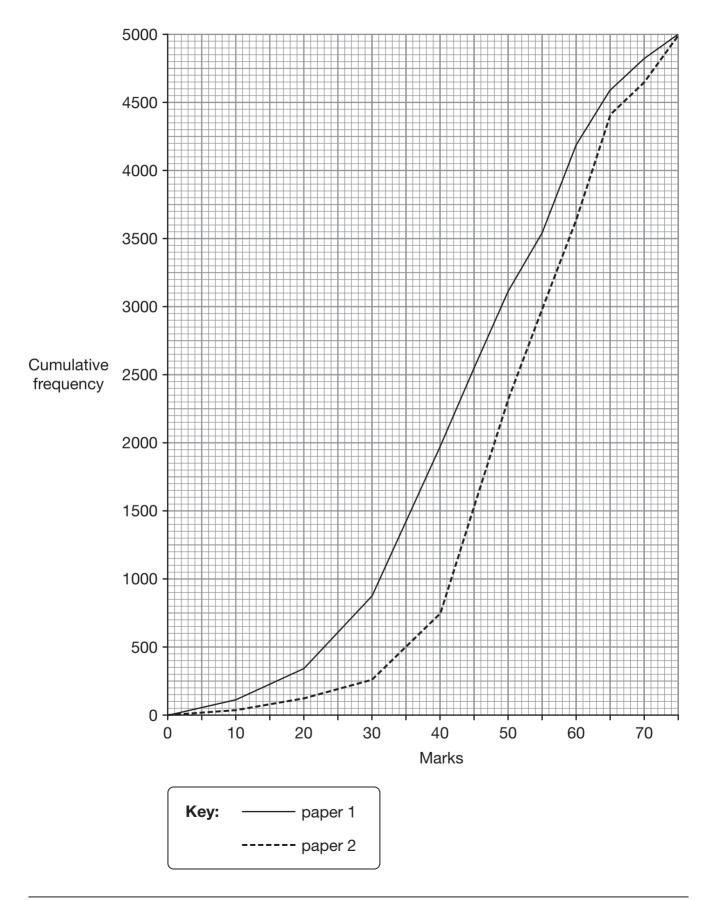


You **must** show your working.



Area = _____ cm²

24. 5000 pupils took part in a test. Pupils took two papers, paper 1 and paper 2.The graph shows the cumulative frequencies of their marks for each paper.

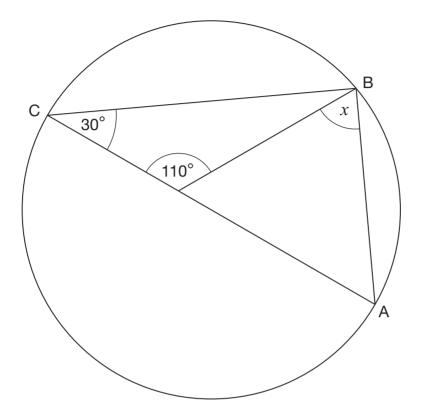


	Use the graph to answer these questions.					
	For each question tick () True, or False, or Not enough information.					
(a)	The median mark for paper 1 was about 38					
	True False Not enough information					
	Explain your answer.					
		1 mark				
(b)	The inter-quartile range of the marks for paper 1 was about 23					
	True False Not enough information					
	Explain your answer.					
		1 mark				
(c)	Paper 1 was easier than paper 2.					
	True False Not enough information					
	Explain your answer.					

1 mark

25

25. AC is the diameter of a circle and B is a point on the circumference of the circle.



Not drawn accurately

What is the size of angle x?



x = _____

26. Write a number in each box to make the inequalities true.





<u>.</u>



1 mark

_1

<



•



0

<

1 mark

27. Two pupils each drew a triangle with one side of 5cm, one angle of 20° and one angle of 60°

Must their triangles be congruent?



Yes



Explain your answer.



satspapers.org

END OF TEST